

# <image>

# Automated torsion bench DRIVETWIST

## Automated torque tester for repeatable testing and high accuracy



The DriveTwist model is a automated torque test bench for all static torque measurement. It offers high accuracy, repeatable testing and large versatility for torsion applications. It's specially designed to determine the torsion properties of components subjected to twist loading in service. Thanks to its motorized command, set the speed of your test protocol and perform your torsion test without the influence of the operator.

The DriveTwist suits a large board of applications: spring torsion test, material testing, component testing, rotary actuators for rotation, torsional stiffness.

The test bench is designed with a horizontal rigid baseplate, precision-engineered with a linear guidance system, which ensures the fine precision displacement of the measuring plateform. The plateform combines a torque reaction sensor and an accurate encoder which measures the angular displacement. Platens are pre-designed to allow attachment of component or test specimen to the mounting base plate. In addition, ANDILOG offers a wide range of standard grips or can advise and design per specifications dedicated fixture to reply to your samples shapes.

The motor command and measurement acquisition is done through the DriveTouch controller, which includes the latest advanced technologies. Thanks to its ability to read simultaneously data from two sensors, the DriveTouch controller measures data from the static torque transducer and from the rotary encoder.

Two working modes are available:

- Control manually the motor through the command, usually used for adjustment
- Automated your test thanks to the material software CALIFORT. Usually used to setup complex test protocol and sequenced testing applications (pre-load, automatic return, cycles, multi-stages...), to save data&curves for a full tractability and with reports edition.

Determine the torque characteristics and mechanical performance of your sample, with the DriveTwist torque test bench, a complete and advanced measuring solution..

# Automated torsion bench DRIVETWIST

### Sensors

The torque test bench DriveTwist is designed to include two high accurate sensors: torque and angular displacement. Those two sensors are perfectly aligned to ensure the quality of measurements in the axis of the sample.

**Reaction Torque Sensor :** the most sensible part of the torsion tester. Available in six different capacities, to choose from 0.35Nm up to 24Nm and equipped with our SPIP plug and play technologies. So the DriveTwist torque test bench offers the flexibility of having several torque sensors and one dedicated test bench in order to cover a large range of applications and capacities. With an accuracy of 0.5% of the full scale of the torque sensor, it is recomended to use them in their 10% to 90% range.

**Angular displacement :** Measurements are done through a rotational encoder, with a high resolution of  $0.1^{\circ}$ . Mounted directly on the sample rotational axis for a accurate angular movement.





### Controller DRIVETOUCH

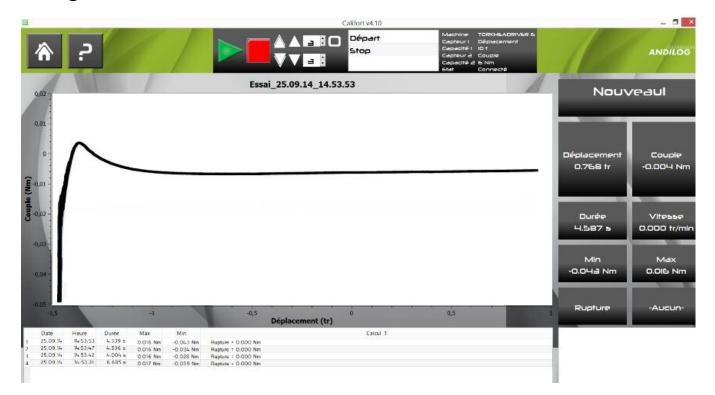
The controller includes a motor command and a measurement screen.

Fine positional adjustments and the first runs can be done manually through the motor command. The display shows in real time the speed and angular displacement. Also the command includes low and high speed (adjustable) keys.

The measurement advanced touch screen interface allows a uses of the torque tester without software, for a manual testing setup. The console shows in real time and simultaneously the torque and angle measured values. Thanks to its live graphing mode, you can pre-view your graphical results and calculations. Nevertheless the DriveTwist controller includes also TTL inputs/outputs allowing a connection with a programmable logic controller.



Califort provides you an immediate solution ready to use, load a test configuration and measure !

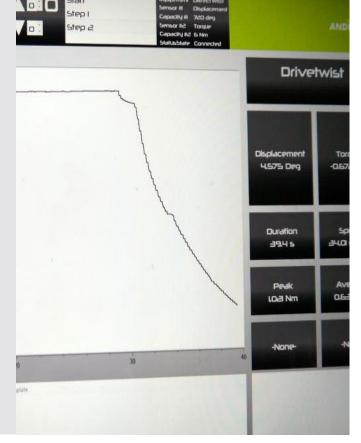


### Simple and intuitive

Simply press the green arrow and your tests and measurements start. There is no easier way to begin. User has access to the most important data of his measurement and a limited access to the test configurations.

Califort's menus have been redesigned for an ergonomic and easier user experience, which minimized the training time on how to use the equipment.

Califort software offers and ensures integrity and traceability of your results, thanks to the password protection access, or automatic backup by examples.



# Califort – the Material testing software

# We take you through the easy process of setting your tests

The Califort software uses simple tools to define your test protocols. Setting your test is done sequentially and has an intuitive flow. The test configuration is guided by a step by step process, and no programming knowledge is required.

By following the simple sequences of the various stage of defining your test, you quickly build advanced multi-stage test routines. Choose among the following available parameter to customize your test:

- Type of data to graph
- Calculations to display: maximum, average, break, elongation,...
- The Multi-stages of your test (start, return condition, preload, speed, direction, pause time, ...)
- Number of cycles and conditions
- The conditions for success measures



Unités affi	chées
Effort	И
Déplacement	mm
Temps	s -

Début / fin test

Séquences

Cycles

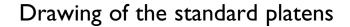


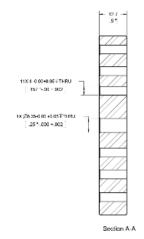
### Edit your test reports

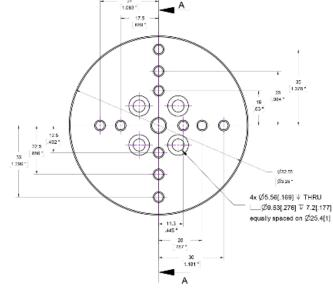
At the end of the test, Califort allows you to analyze your results and create test reports, including curves, and list of calculations.

Reports can be edited through Microsoft Word or PDF format. Use the wizard to create your custom reports by including your own logo and company details.

Raw data are also available, for further investigation or simply to export them on a table spreadsheet.



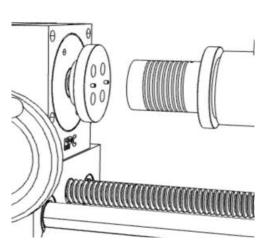






<b>d</b>
<b>(</b> )

DRIVETWIST 12	DIRVETWIST 24
I2 Nm	24 Nm
100 in-Ib	200 in-lb
200 mm	200 mm
7.8 in	7.8 in
0.1 tr/min	0.1 tr/min
 36 °/min	36 °/min
4.5 tr/min	4 tr/min
I620°/min	1440 °/min
483 x 203 x 254mm	483 x 203 x 254mm
19 x 8 x 10 in	19 x 8 x 10 in
15 kg	l6 kg
33 lb	35 lb
220V	220V



### FEATURES Torque sensor capacities Force accuracy Force resolution Force Units Overload protection Displacement accuracy Displacement resolution Displacement units Speed units Data sampling Display Manual command

MECHANICAL Max capacity

Minimum speed

Maximum speed

Overall dimension  $L \times P \times H$ Weight

Supply voltage

platens

Maximum space between

- Computer command
- Baud rate

Minimum requirements

### DRIVETWIST

110 V

0.35 Nm, 1 Nm, 3 Nm, 6 Nm, 12 Nm, 24 Nm / 50 in-oz,		
160 in-oz, 400 in-oz, 1,000 in-oz, 100 in-lb, 200 in-lb		
0.5% FS		
I / 10 000		
Nm, mNm, inoz, inlb, ftlb		
Up to 200% of the sensor full scale		
0.5% of the reading		
0.1°		
Degree, Revolution		
Tr/min, °/s		
l 000 Hz		
In real time torque and rotational displacement		
Through the motor command on the DriveTouch controller		
Through the command included with the Califort software		
Adjustable from 100Hz to 1000Hz		
Windows Vista, Windows 7, Windows 8, Microsoft Word		
or Open Document for report edition, screen 1024 x 768		

**General working conditions:** 

- Working Temperature: 10°C to +35°C
- Humidity: normal condition for laboratory or industrial

- The material testing equipment should be used on a flat, stable and not subject to vibration environment

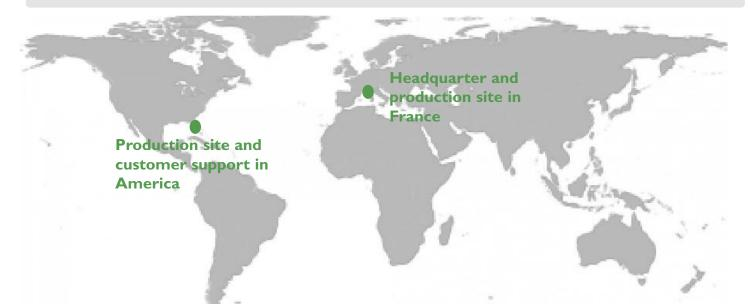
110V



# **Our international distributors**

- Argentina Austria Australia Brazil China Colombie Czech Republic Denmark Egypt
- Estonia Finland Germany Greece Hungary Indonesia Israel India Iran

- Italy Mexico Netherlands Norway Peru Portugal Republic of Korea Romania Russia
- Singapore Spain Sweden Switzerland Thailand Turkey United Kingdom Venezuela Tunisie



# AUTOMATED TORSION BENCH DRIVETWIST



# HEADQUATER

ANDILOG Technologies BP 62001 13845 Vitrolles Cedex 9 France info@andilog.com www.andilog.fr Tél. : +33 820 888 202 Fax : +33 820 888 902

# USA

COM-TEN Industries 6405 49th Street North Pinellas Park, FL, 33781 USA sales@com-ten.com www.com-ten.com Tél. : +1 727 520 1200 Fax : +1 727 520 0299